GUIDE

DESIGN GUIDE 1

Required images and sizes

easypromosapp.com



CREATE

PROMOTIONS

WITH 100 %

RESPONSIVE DESIGN





The design of the Easypromos campaigns is **100% responsive** and always adapts to the screen resolution. In this guide we present the specifications of the different images that are present in a campaign to ensure an optimal view in any device. It is not necessary to create specific images for each screen resolution.

We first present the specifications of each image: the main images, which are common in all promotion types, and the specific images of each mechanics. Finally, you will see an annexed, where an example of each image is displayed in the corresponding screen.



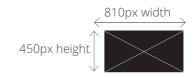
MAIN IMAGES

1

Landing image

Size: 810 x 450px

Situation: Landing page.



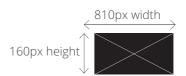
2

Header image

Size: 810 x 160px

Situation: Situation: Registry form and entries list.

Detail: This image applies to both pages.



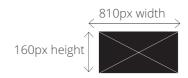
3

Final image

Size: 810 x 160px

Situation: Thank you page, Quiz results and Non-winners

page (Instant Win promotions).



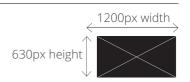
4

Viral image

Size: 1200 x 630px

Situation: This image is displayed when sharing the

promotion.



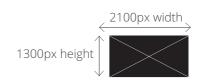




PROMOTION BACKGROUND

background

Size: 2100 x 1300px



1 Color

Single solid color. RGB. Hexadecimal colors.

2 Repeated Image

Border with a repeated image pattern.

3 Single Image

A single background image.







ADDITIONAL INFORMATION

Check this **tutorial** to learn how to correctly set up the promotion background.

GO TO TUTORIAL



DO YOU WANT TO LAUNCH A QUESTIONNAIRE? (QUIZZES. MULTIPLE-CHOICE. TESTS. SURVEYS

AND PREDICTIONS)

The Quiz Editor allows administrators to visually create the design of each screen of the Quiz. This means that there are multiple combinations of layouts to present the different screens.

A Quiz can have the following 3 types of images:

- 1 Supporting image for the question in landscape layout.
- 2 Supporting image for the question in portrait layout.
- 3 Images for each answer.

The system is designed so that with a single specification of each of these images, they automatically adapt to any layout and any screen resolution. We indicate below the **3 guidelines** to correctly design these images:

- **1** All images designed for the Quiz have to be 810px width.
- **2** The height and proportions of the images can be freely decided by the administrator.
- **3** We recommend that all images for the answers have the same proportions.

ADDITIONAL INFORMATION

Check the **annexed** to see an example of each of these 3 images.

OPTIONAL

DO YOU WANT TO SET UP CUSTOMIZED FINAL MESSAGES?

With the questionnaires you can define customized final messages based on the answers of the participants. There is the image that the user will see on screen and also the image they can share:

1

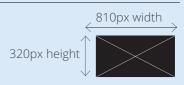
Image for the final message of the questionnaire

Size: 810 x 320px

Situation: Thank you page.

Detail: Image displayed for each of the final messages

defined.



63

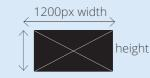
2

Viral image for each final message of the questionnaire

Size: 1200 x 630px

Situation: This image is displayed when sharing the final

message of the questionnaire.





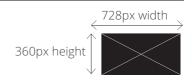
DO YOU WANT TO GIVE A COUPON?

1

Coupon Image

Size: 728 x 360px

Situation: Thank you page.





DO YOU WANT TO GIVE AWAY PRIZES VIA INSTANT WIN?

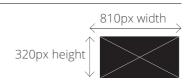
1

Image for winners

Size: 810 x 320px

Situation: Thank you page.

Detail: This image replaces the final image.



2

Image for non-winners

Size: 810 x 320px

Situation: Thank you page.

Detail: This image corresponds to the final image.



OPTIONAL

DO YOU WANT TO DEFINE A VIRAL IMAGE FOR

EACH INSTANT WIN?

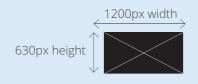
This is the image that users can share when they win one of the instant win prizes.


Image to share

Size: 1200 x 630px

Situation: This image is displayed when sharing the

prize won via instant win.





F

ARE YOU GOING TO CREATE A GROUP?

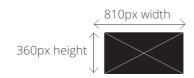
1

Header Image

Size: 810 x 360px

Situation: Landing page of the Group.

Detail: Image that represents the Group of promotions.



2

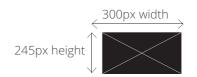
Image for individual promotions

Size: 300 x 245px

Situation: Landing page of the Group.

Detail: Image that represents each individual promotion

within the Group of promotions.

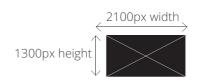


3

Background Image

Size: 2100 x 1300px

Situation: Landing page of the Group.



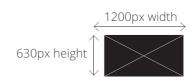


Viral Image of the Group

Size: 1200 x 630px

Situation: This image is displayed when sharing the

Group of promotions.





DO YOU WANT TO PUBLISH THE PROMOTION AS AN APPLICATION ON A FACEBOOK PAGE?

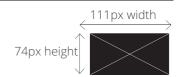
1

Application Image

Size: 111 x 74px

Situation: This image represents the application on the

Facebook page.



ANNEXED

Situation of the main

images on each page

easypromosapp.com





LANDING PAGE

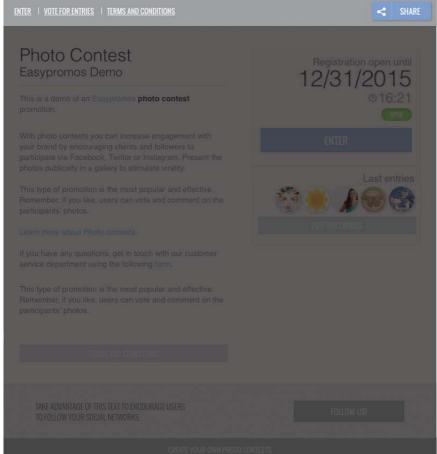
Landing image

Size: 810 x 450px

810px width



450px height

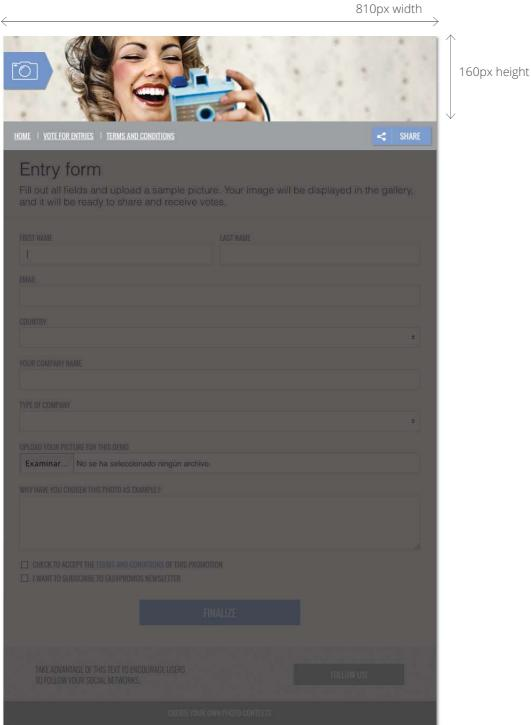




REGISTRY FORM

Header image

Size: 810 x 160px





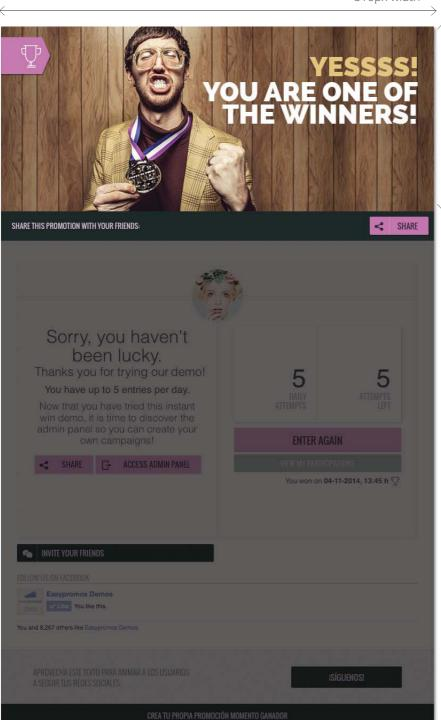
THANK YOU PAGE

Final image

Image for winners / non-winners (Instant Win)

Size: 810 x 350px

810px width



Height: Variable
Recommendation:
350px height final image with text



THANK YOU PAGE

Final image

Image for the final message of the questionnaire

Size: 810 x 160px

NOW SHARE YOUR PARTICIPATION WITH YOUR FRIENDS

Thanks for trying our DEMO!

Now that you have tried this sweepstakes demo, it is time to discover the admin panel so you can create your own campaigns!

SHARE

ACCESS ADMINI PANEL

INVITE YOUR FRIENDS

FOLLOW US CHIT FACESDOK

Easyptomics Demos

You and 8,257 others like Easyptomics Demos.

Height: **Variable**Recommendation: **160px** height final image without text

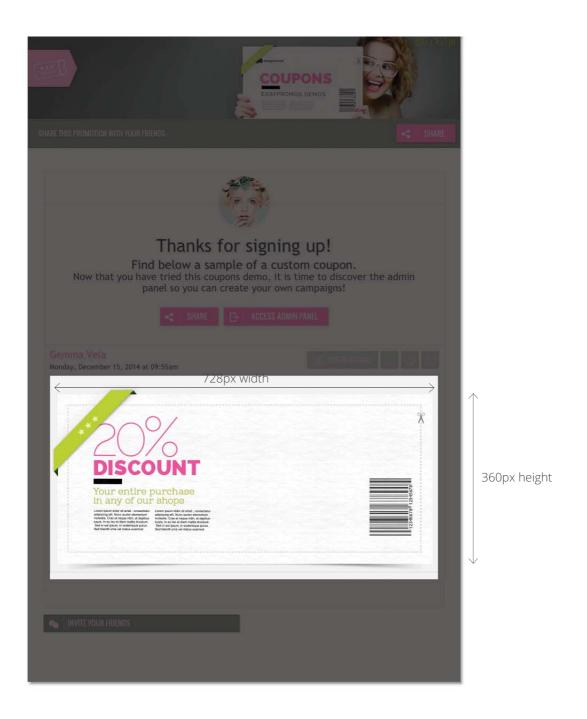
810px width



THANK YOU PAGE

Coupon image

Size: 728 x 360px





ENTRIES LIST

Header image

Size: 810 x 160px

NOTE: This image is the same as the header image displayed in the registry form.

810px width < SHARE

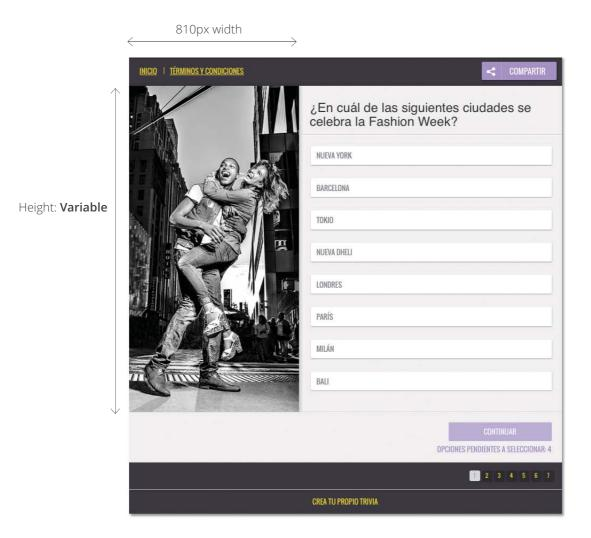
160px height



QUESTIONNAIRES

Supporting image for the question in portrait layout

Size: 810 x Variable

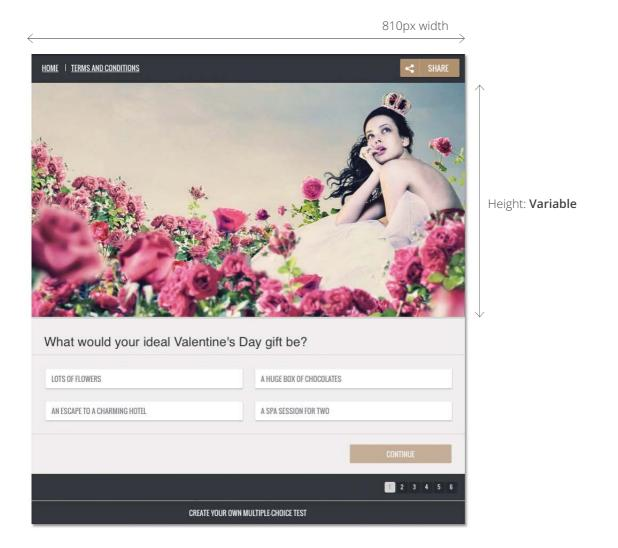




QUESTIONNAIRES

Supporting image for the question in portrait layout

Size: 810 x Variable

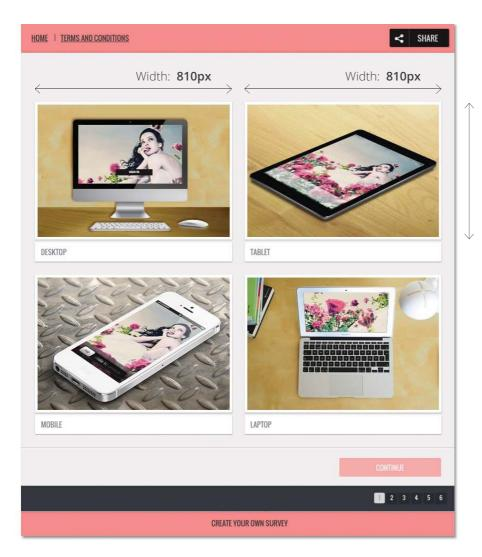




QUESTIONNAIRES

Images for each answer

Size: 810 x Variable



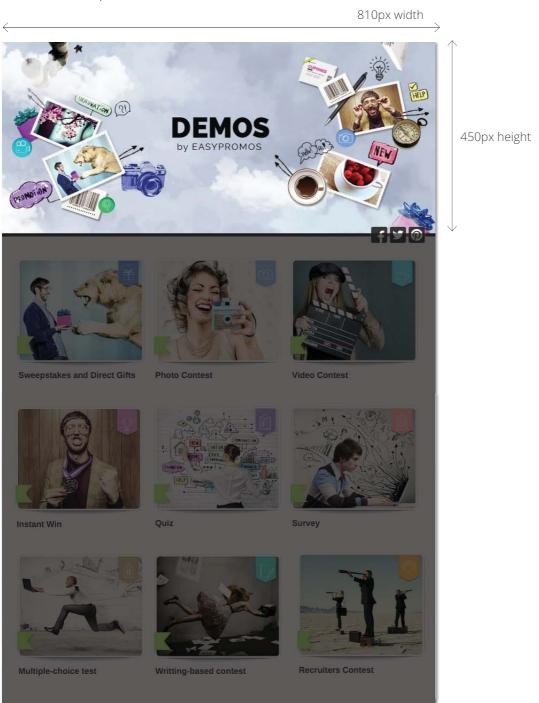
Height: **Variable**Recommendation: Design all images for the answers with the same proportions and at **810px** width. The platform will automatically adapt the images based on the layout defined.



GROUP OF PROMOTIONS

Group of promotions

Size: 810 x 450px

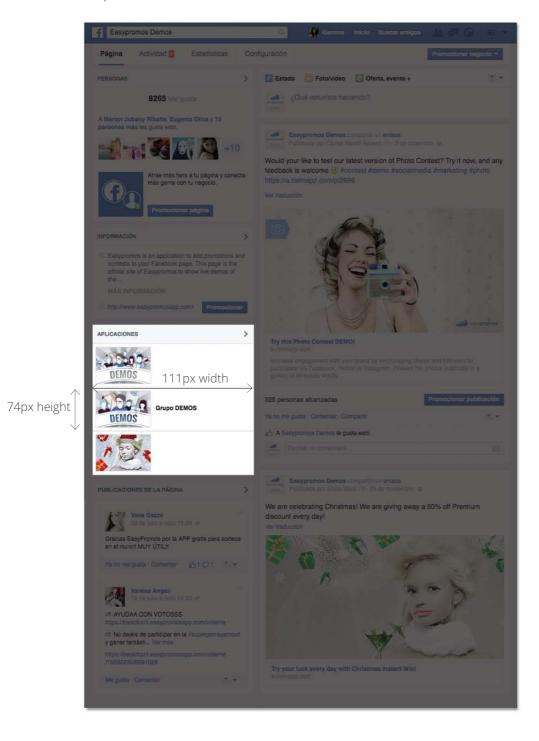


7

PUBLICATION ON FACEBOOK

Application image

Size: 111 x 74px





The Social Lead Generator

crea promociones y concursos

easypromosapp.com